Surface Mount

Monolithic Amplifier

DC-1 GHz

Product Features

- Exact footprint compatible for RAM-8+
- Benefits: lower device voltage, 3.7V typ.
 - lower power dissipation in the MMIC
 - may eliminate need for RFC
- Wideband, DC to 1 GHz
- Cascadable ceramic package
- Internally Matched to 50 Ohms
- Low noise figure, 2.6 dB typ.
- Excellent repeatability





CASE STYLE: AF190

+RoHS Compliant

The +Suffix identifies RoHS Compliance. See our web site for RoHS Compliance methodologies and qualifications

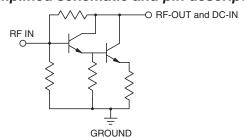
Typical Applications

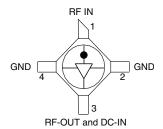
- Cellular
- UHF/VHF
- Communication system
- Transmition receivers

General Description

RAM-8A+ (RoHS compliant) is a wideband amplifier offering high dynamic range. It has repeatable performance from lot to lot. It is enclosed in a ceramic surface-mount package. RAM-8A+ uses Darlington configuration and is fabricated using InGap HBT technology.

simplified schematic and pin description





Function	Pin Number	Description	
RF IN	1	RF input pin. This pin requires the use of an external DC blocking capacitor chose for the frequency of operation.	
RF-OUT and DC-IN	3	RF output and bias pin. DC voltage is present on this pin; therefore a DC blocking capacitor is necessary for proper operation. An RF choke is needed to feed DC bias without loss of RF signal due to the bias connection, as shown in "Recommended Application Circuit".	
GND	2,4	Connections to ground. Use via holes as shown in "Suggested Layout for PCB Design" to reduce ground path inductance for best performance.	





RAM-8A+ **Monolithic Amplifier**

Electrical Specifications at 25°C and 36mA, unless noted

Parameter		Min.	Тур.	Max.	Units
Frequency Range*		DC		1	GHz
Gain	f=0.1 GHz f=1 GHz	 22 ²	31.5 24.4		dB
Input Return Loss	f=0.1 to 1 GHz		13		dB
Output Return Loss	f=0.1 to 1 GHz		11		dB
Output Power @ 1 dB compression	f=1 GHz		12.6		dBm
Output IP3	f=1 GHz		+24.4		dBm
Noise Figure	f=1 GHz		2.6		dB
Recommended Device Operating Current			36		mA
Device Operating Voltage			3.7		V
Thermal Resistance, junction-to-case ¹			145		°C/W

^{*}Guaranteed specification DC-1 GHz. Low frequency cut off determined by external coupling capacitors.

Absolute Maximum Ratings

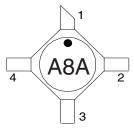
Parameter	Ratings		
Operating Temperature	-54°C to 100°C		
Storage Temperature	-65°C to 150°C		
Operating Current	65mA		
Power Dissipation	310mW		
Input Power	13dBm		

Note: Permanent damage may occur if any of these limits are exceeded. These ratings are not intended for continuous normal operation.

¹Case is defined as ground leads.
²Full temperature range.

Monolithic Amplifier RAM-8A+

Product Marking



Markings in addition to model number designation may appear for internal quality control purposes.

Additional Detailed Technical Information

Additional information is available on our web site. To access this information enter the model number on our web site home page.

Performance data, graphs, s-parameter data set (.zip file)

Case Style: AF190

Ceramic surface-mount, .083 body diameter, lead finish: tin plate

Tape & Reel: F14

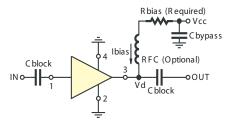
7" inch reels with 20, 50, 100, 200, 500, 1000 devices.

Suggested Layout for PCB Design: PL-254

Evaluation Board: TB-414-8A+

Environmental Ratings: ENV08T6

Recommended Application Circuit



Test Board includes case, connectors, and components (in bold) soldered to PCB

R BIAS ¹				
Vcc	Bias Resistor Value ²			
7	88.7			
8	118			
9	143			
10	174			
11	200			
12	226			
13	255			
14	280			
15	309			

When being used as a substitute for MAR-8SM or MSA-0866, the bias resistor values must be changed to the values in this table.

ESD Rating

Human Body Model (HBM): Class 2 (2000 to <4000V) in accordance with ANSI/ESD STM 5.1 - 2001 Machine Model (MM): Class M1 (<500V) in accordance with ANSI/ESD STM 5.2-1999

² 1% Resistor values (ohms) for optimum bias.